

THE CHANGING DEMOGRAPHICS OF THE UNINSURED IN MINNESOTA AND THE NATION

Elizabeth Lukanen, MPH
State Health Access Data Assistance Center (SHADAC)

Minnesota Health Services Research Conference March 1, 2016 St. Paul, MN

Outline

- 1. Study details
- 2. Coverage expansions and outreach under the Affordable Care Act
- 3. Changes in uninsurance rates, 2013-2014
- 4. Changes in the characteristics of the uninsured, 2013-2014
- 5. Conclusions and policy implications



Study Details

- Research question: Have insurance coverage gains likely related to the Affordable Care Act (ACA) changed the demographic profile of the uninsured?
- Data source: 2013 and 2014 American Community Survey Public Use Micro Data Sample
- Approach: Descriptive statistics, year-overyear testing for significance using t-test at the 95% confidence interval
- Co-Author: Brett Fried, SHADAC



ACA COVERAGE EXPANSIONS AND OUTREACH





Affordable Care Act Expanded Health Insurance Coverage Options

- Optional Medicaid expansion for childless adults up to 138% Federal Poverty Level (FPL, \$16,104 in 2014)
 - 32 states have currently expanded Medicaid, including Minnesota
- Tax credits to purchase private coverage through the health insurance Marketplace
 - For families below 400% FPL (\$46,680 for a family of 4 in 2014)
- Single, streamlined enrollment and application assistance through the Marketplace
 - 13 state-based (including Minnesota MNsure), 11 Federally-supported or partnership and 27 states opted to use the federal marketplace
- Expended the definition of "young adult" so that children up to 25 could stay on their parents health insurance plan




Financial Support for Outreach and Enrollment

- Federal funding for outreach and assistance during the first Open Enrollment Period (OEP) exceeded \$400 million
- Minnesota awarded more than \$4.75 million in outreach and enrollment grants in the first OEP
- Many states (including Minnesota) and the federal government targeted groups with historically high rates of uninsurance
 - Young adults
 - Racial and ethnic minorities
 - Non- English speakers or limited English proficiency
 - Immigrants and refugees

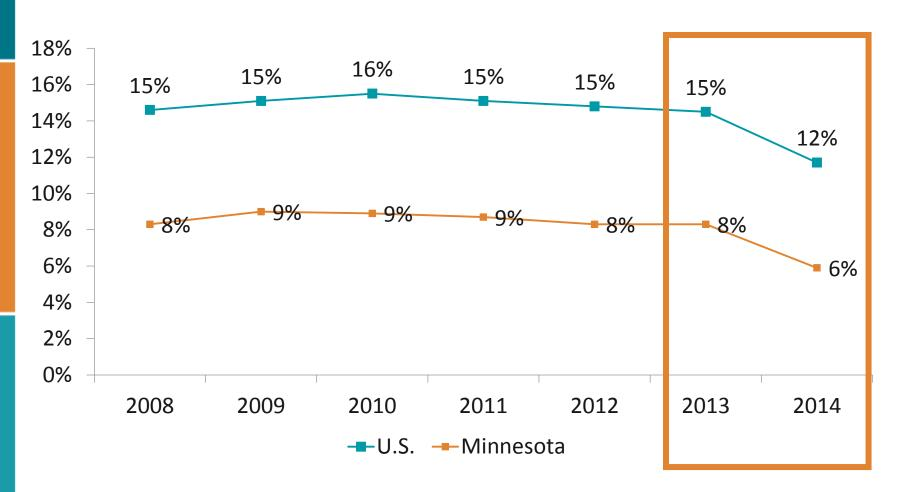


IMPACTS ON UNINSURED RATES, 2013-2014





National Uninsured Rate Over Time, 2008-2014

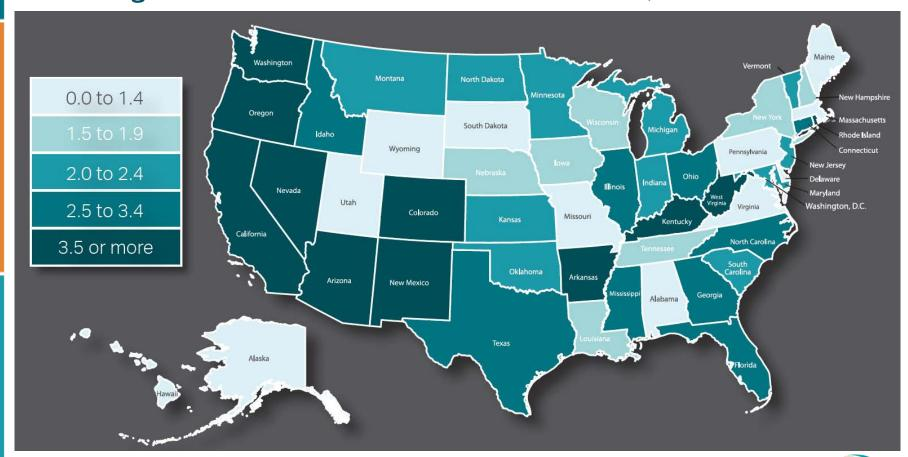




Source: SHADAC Analysis of the ACS.

Significant Declines Seen in all 50 States

Percentage Point Declines in State Uninsured Rates, 2013-2014





Source: SHADAC Analysis of ACS.

Uninsured Rates Declined for Most Targeted Subpopulations

- Decline in every age category
 - +5pp drop for young adults 19-25
- Decline in every racial/ethnic category
 - Rates for Hispanics and Asians declined more than 4pp
 - Rates for Blacks declined more than 4pp in MN and 3.5pp in the U.S.
- Decline in every income category
 - +4pp declines for low income families (0-138 FPL and 139 to 199% FPL)
- Declines in all category of workers, all education levels and citizenship status categories



DID CHANGES IN RATES OF UNINSURANCE IMPACT THE CHARACTERISTICS OF THE UNINSURED?





Characteristics of Interest

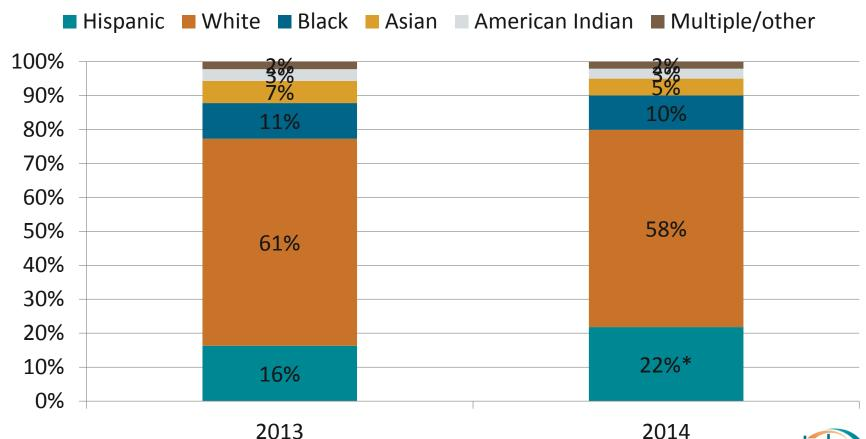
- Age
- Sex
- Race/Ethnicity
- Marital status
- Employment status
- Industry
- Education
- Veteran status
- Disability status

- Citizenship status
- Language
- Receipt of public assistance (e.g. food stamps)
- Presence of internet in the home
- Disability



Minnesota: Uninsured are now *More* Likely to be Hispanic

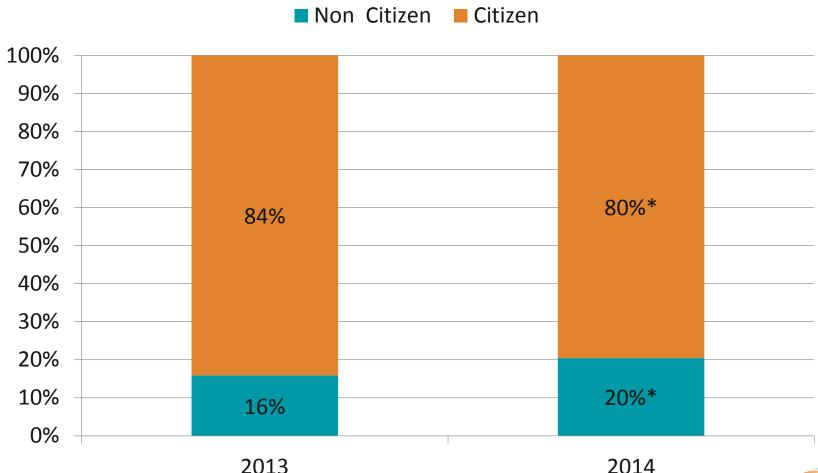
Characteristics of the Uninsured by Race/Ethnicity, 2013-2014





Minnesota: Uninsured are now *More* Likely to be Non-Citizens

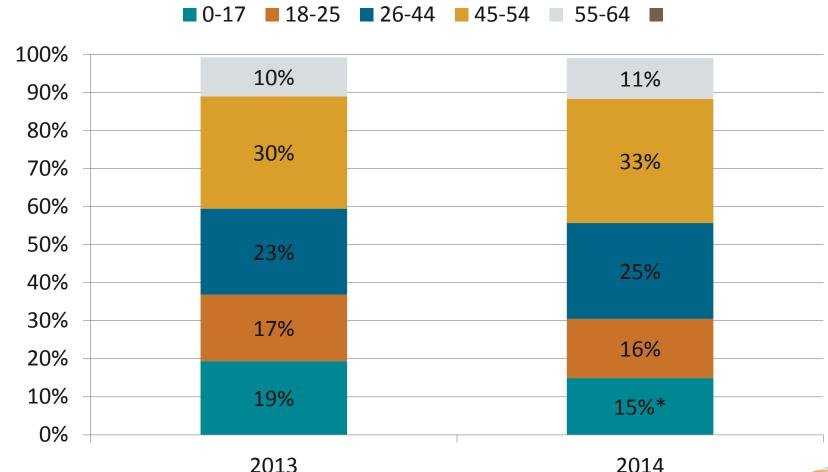
Characteristics of the Uninsured by Citizenship Status, 2013-2014





Minnesota: Uninsured are now Less Likely to be Children

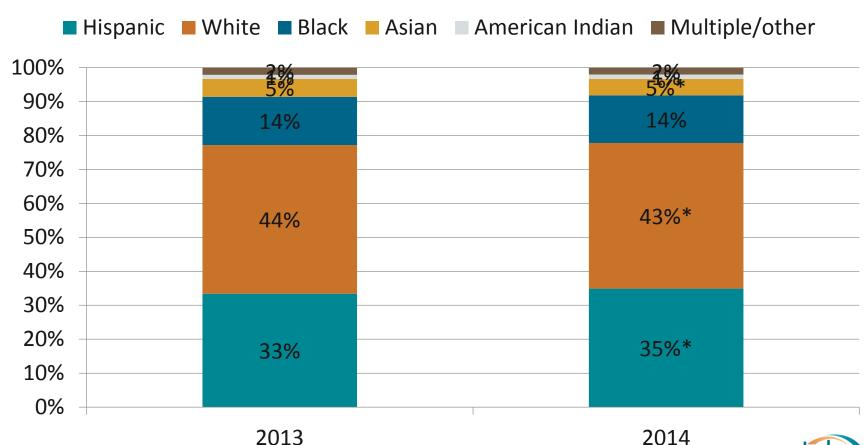
Characteristics of the Uninsured by Age, 2013-2014





U.S.: Uninsured are now *More* Likely, to be Hispanic and *Less* Likely to be White / Asian

Characteristics of the Uninsured by Race/Ethnicity, 2013-2014

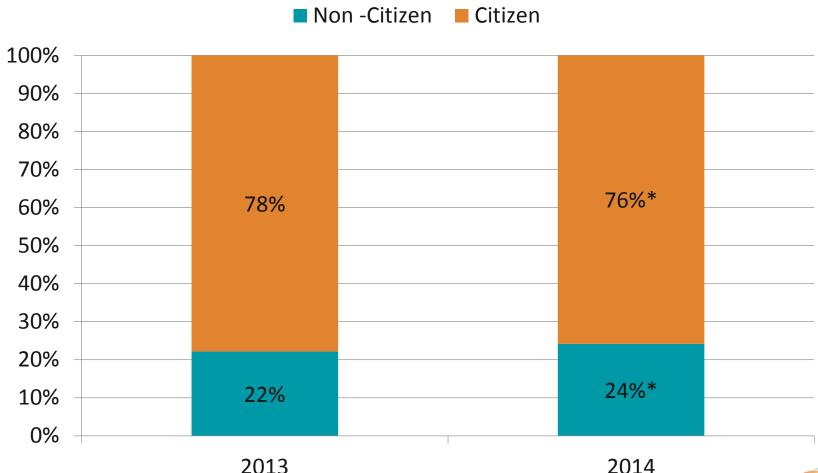




Source: SHADAC analysis of the ACS. * significant at the 95% confidence interval.

U.S.: Uninsured are now *More* Likely to be Non-Citizens

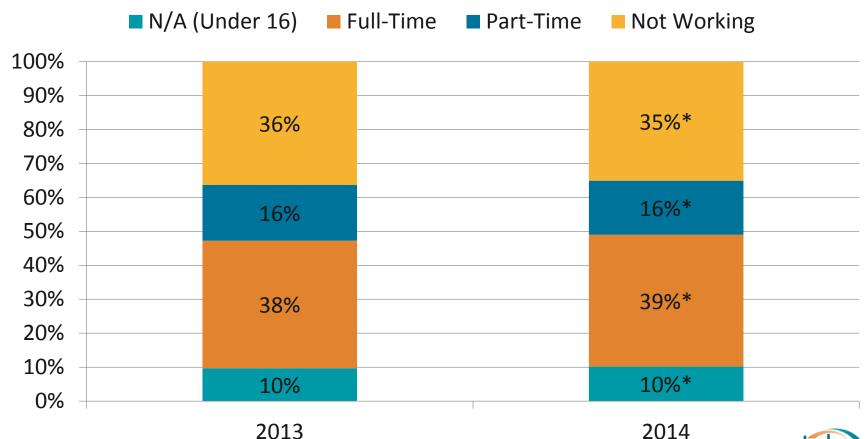
Characteristics of the Uninsured by Citizenship Status, 2013-2014





U.S.: Uninsured are now *More* Likely to Work Full-Time, *Less* Likely to be Not Working

Characteristics of the Uninsured by Employment Status, 2013-2014

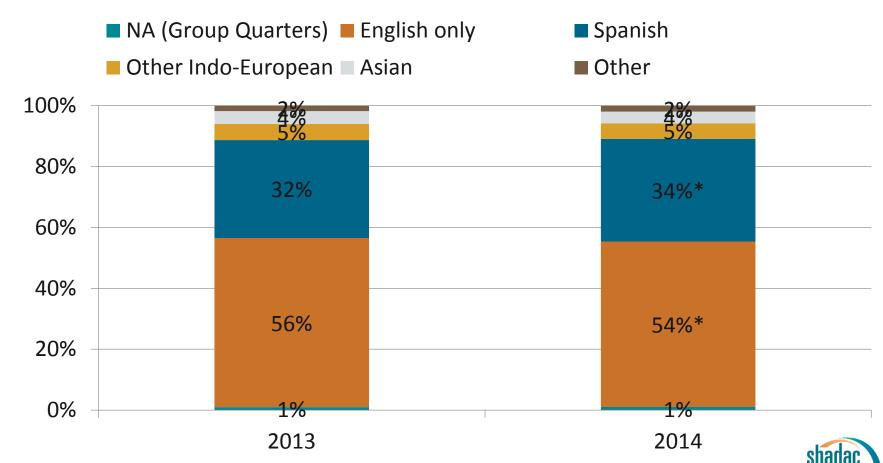




Source: SHADAC analysis of the ACS. * significant at the 95% confidence interval.

U.S.: Uninsured are now *More* Likely, to Speak Spanish, *Less* Likely to Speak English Only

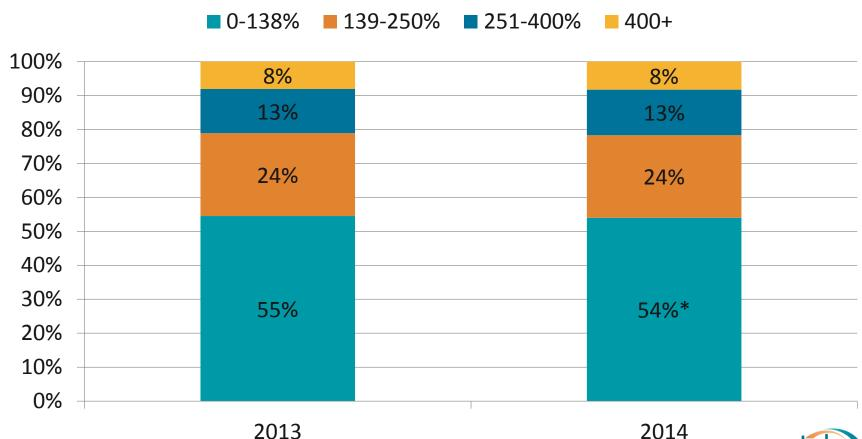
Characteristics of the Uninsured by Language Spoken in the Home, 2013-2014



Source: SHADAC analysis of the ACS. * significant at the 95% confidence interval.

U.S.: Uninsured are now *Less* Likely to be Very Low Income

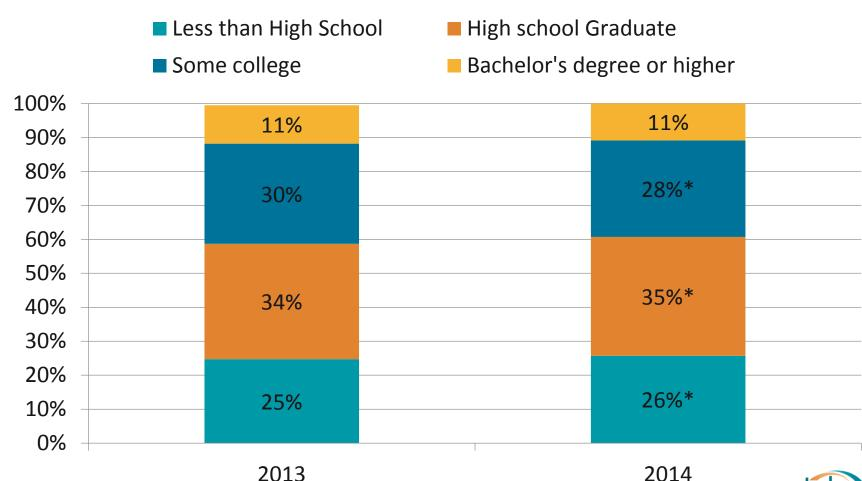
Characteristics of the Uninsured by Income (% Federal Poverty Level), 2013-2014





U.S.: Uninsured are now *More* Likely to Have Less Education

Characteristics of the Uninsured by Education, 2013-2014





Source: SHADAC analysis of the ACS. * significant at the 95% confidence interval.

Conclusions

- Despite reductions in uninsurance, the characteristics of the uninsured remains largely unchanged
- Uninsured are now even more likely to have characteristics of those with historically high rates of uninsurance:
 - Hispanics
 - Non-citizens
 - Spanish speakers
 - Individuals with low educational attainment (in the U.S.)
- Declines in uninsurance did have some impact on characteristics as the uninsured are now *less* likely to be:
 - Children
 - Individuals who are not working
 - Asian (in the U.S.)
 - Very low income (in the U.S.)



Policy Implications

- Findings don't signal a need for a radical shift in approach to outreach and enrollment
- Outreach and enrollment efforts need to continue to target Hispanics, Spanish speakers and those with low education
- Policy action is needed to address individuals whose citizenship status limits coverage options (due to eligibility or fear)
- The Medicaid expansion is likely critical to maintain shifts in the characteristics of the uninsured related to income and age



Elizabeth Lukanen

SHADAC Deputy Director University of Minnesota Senior Fellow

> elukanen@umn.edu 612.626.1537

