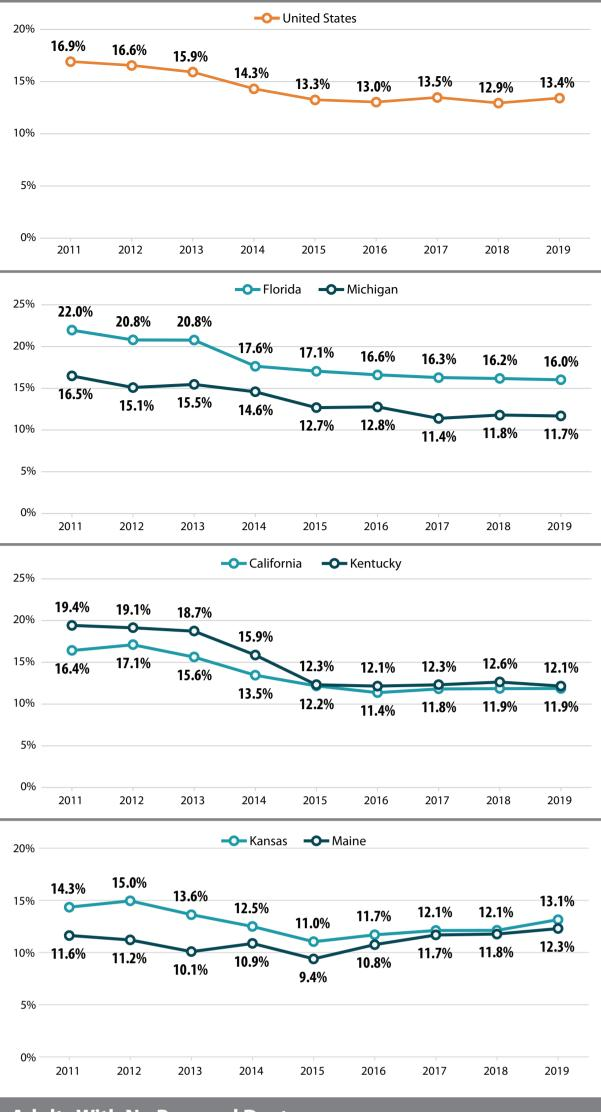
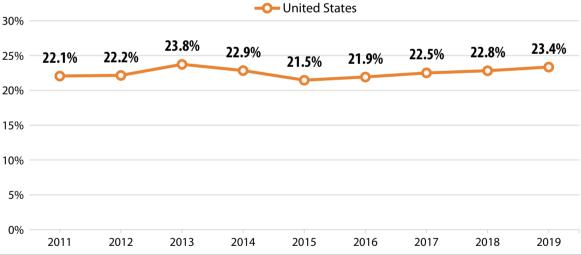
Adults Who Forgo Needed Care

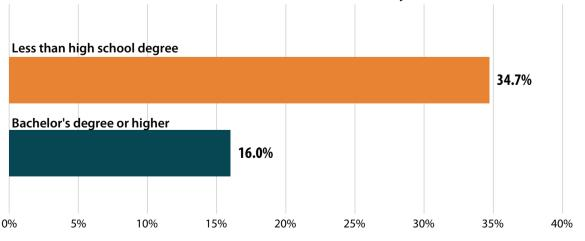


Adults With No Personal Doctor

National Rates of Adults with No Personal Doctor, 2011-2019



National Rates of Adults with No Personal Doctor in 2019 by Educational Attainment



National Rates of Adults with No Personal Doctor in 2019 by Race/Ethnicity White 18.7% Hispanic / Latino 40.5% African-American / Black 22.7% 5% 10% 0% 15% 20% 25% 30% 35% 40% 45%